

Results of Operations for the First Half of Fiscal Year Ended August 2020 (1H FY8/2020)

April 10, 2020

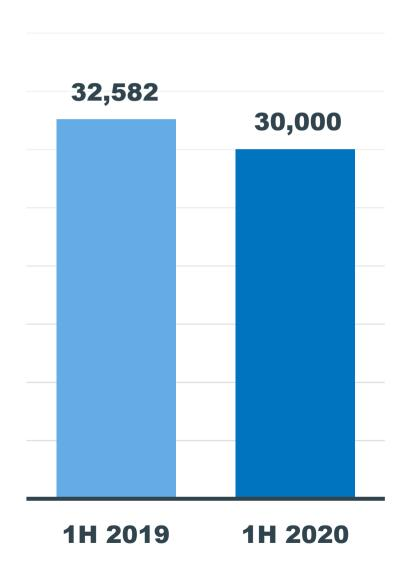
KOSHIDAKA HOLDINGS Co., Ltd. (TSE 2157)

Contents

1 p.3 1H FY8/2020 Highlights
2 p.10 1H FY8/2020 Consolidated Results of Operations
3 p.15 1H FY8/2020 Results by Segment
4 p.31 Impact of the Novel Coronavirus (COVID-19) Pandemic
5 p.36 Strategic Objectives: Karaoke Business

1H FY8/2020 Highlights

Financial Highlights (Net Sales)



Net sales (1H)

JPY 33.9 bn

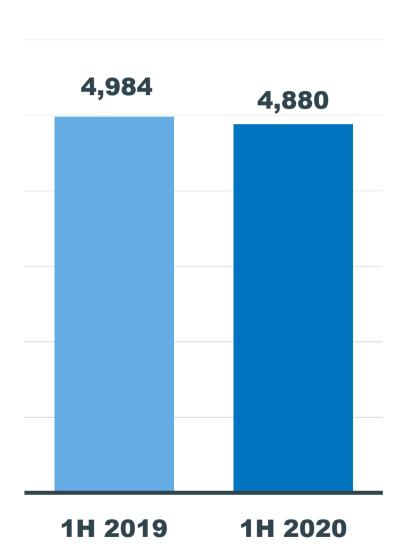
13rd consecutive year of sales growth to a record high

Up 4.3% YoY

Karaoke -6.4% vs. plan Curves fitness -0.8% vs. plan

(Millions of yen)

Financial Highlights (Operating Profit)



Operating profit (1H)

JPY

4.8 bn

Down 2.1% YoY

Karaoke -10.0% vs. plan Curves fitness +6.6% vs. plan

(Millions of yen)

Stock Distribution Spin-off

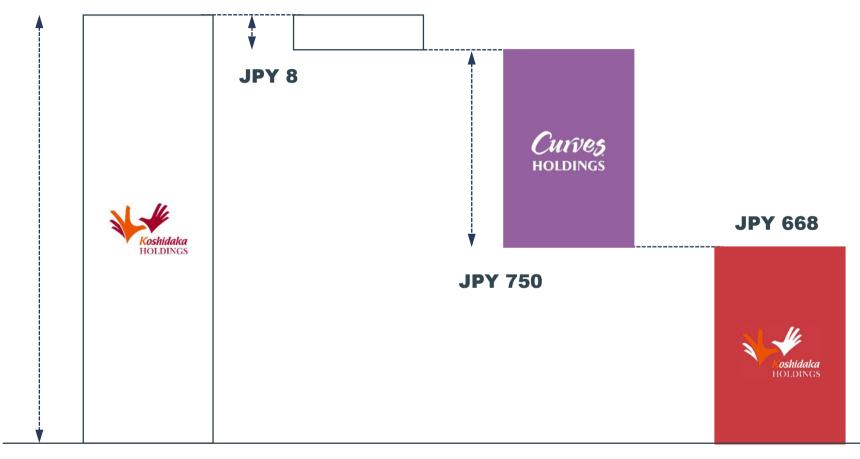


The spin-off (separation/independence) of the Curves Business was implemented

Curves Holdings was listed on the TSE 1st Section on March 2, 2020

Stock Price at the Spin-off

JPY 1,426 (as of Feb. 26)



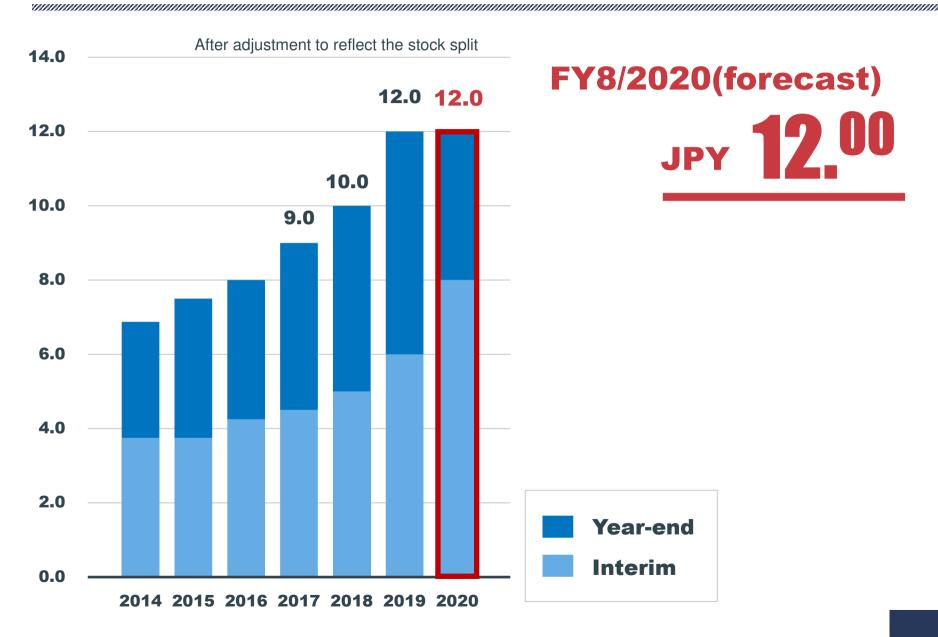
Closing price of the current Koshidaka shares on the last trading date with dividend right (Feb. 26, 2020)

Current Koshidaka interim dividend for FY8/2020

Public offering price of the Curves shares

Base price of Koshidaka stock after spin-off (ex-div) (Feb. 27, 2020)

FY8/2020 Dividend



Shareholder Benefits

Shareholder coupons that can be used at facilities* operated by the Koshidaka Group

	Less than $oldsymbol{3}$ years	3 years or more
100 shares or more	Coupon 2,000 worth about JPY	Coupon 4,000 worth about JPY
400 shares or more	Coupon 5,000 worth about JPY	Coupon worth about JPY 10,000
1,000 shares or more	Coupon worth about JPY 10,000	Coupon worth about JPY 20,000

Note: Karaoke Manekineko, One Kara (locations solely for people who sing alone) and bath house facilities all over Jar

1H FY8/2020 Consolidated Results of Operations

Consolidated Statement of Income

(Millions of yen)

	1H	1H	1H YoY change		Vs. forecast	
	FY8/2019	FY8/2020	Ratio	Amount	Forecast	Achieve- ment rate
Net sales	32,582	33,981	+4.3%	+1,399	35,290	96.3%
Cost of sales	22,579	23,668	+4.8%	+1,089		
Gross profit	10,003	10,313	+3.1%	+309		
SG&A expenses	5,018	5,432	+8.3%	+414		
Operating profit	4,984	4,880	(2.1%)	(104)	5,204	93.8%
Ordinary profit	4,992	5,231	+4.8%	+239	5,229	100.0%
Extraordinary inco	me 3	21	+565.4%	+18		
Extraordinary loss	278	128	(53.7%)	(149)		
Profit attributable to owners of parent	2,931	3,425	+16.9%	+494	3,489	98.2%

Results by Segment

(Millions of yen)

	1H	1H	YoY c	hange	Vs. fo	recast
	FY8/2019	FY8/2020	Ratio	Amount	Forecast	Achieve- ment rate
Net sales	32,582	33,981	+4.3%	+1,399	35,290	96.3%
Karaoke	17,740	18,482	+4.2%	+742	19,750	93.6%
Curves fitness	13,863	14,302	+3.2%	+438	14,416	99.2%
Bath house	822	812	(1.2%)	(10)	843	96.3%
Real estate mgt	156	384	+146.1%	+228	280	137.1%
Operating profit	4,984	4,880	(2.1%)	(104)	5,204	93.8%
Karaoke	2,389	2,279	(4.6%)	(109)	2,531	90.0%
Curves fitness	2,985	3,005	+0.7%	+20	2,819	106.6%
Bath house	31	58	+89.8%	+27	84	69.0%
Real estate mgt	28	8	(71.0%)	(20)	13	61.5%
Adjustment	(449)	(472)	(244)			

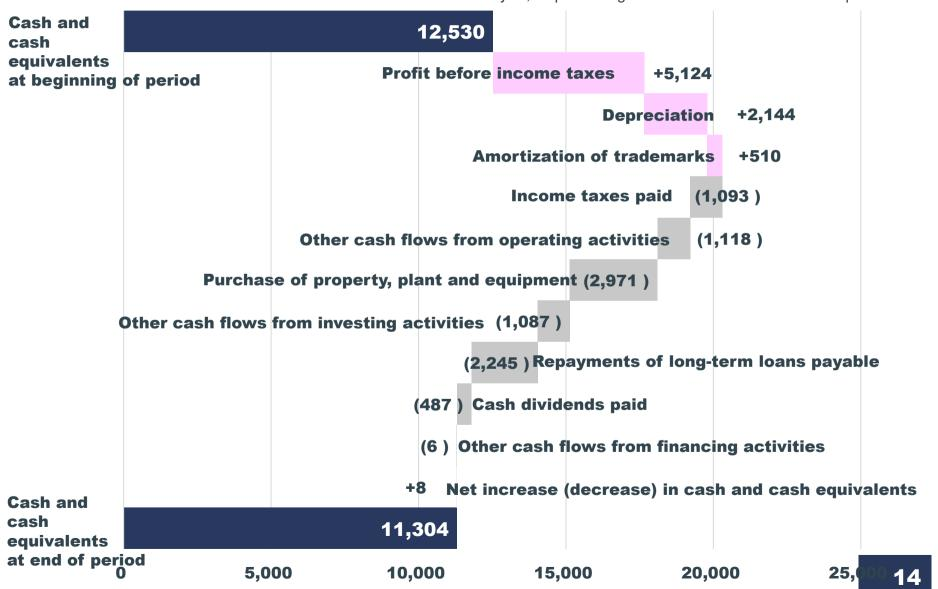
Consolidated Balance Sheet

(Millions of yen)

	August 31 2019	February 29 2020	Change
Current assets	20,762	19,285	(1,477)
Non-current assets	51,324	53,051	+1,726
Property, plant and equipment	22,192	23,566	+1,373
Intangible assets	22,536	22,189	(347)
Investments and doubtful accounts	6,596	7,295	+699
Current liabilities	15,023	13,572	(1,450)
Non-current liabilities	25,249	23,810	(1,438)
Long-term loans payable	18,097	16,380	(1,716)
Total liabilities	40,272	37,383	(2,888)
Shareholders' equity	31,518	34,522	+3,003
Total net assets	31,815	34,953	+3,138
Total assets / Total liabilities and net assets	72,087	72,336	+249

Consolidated Statement of Cash Flows

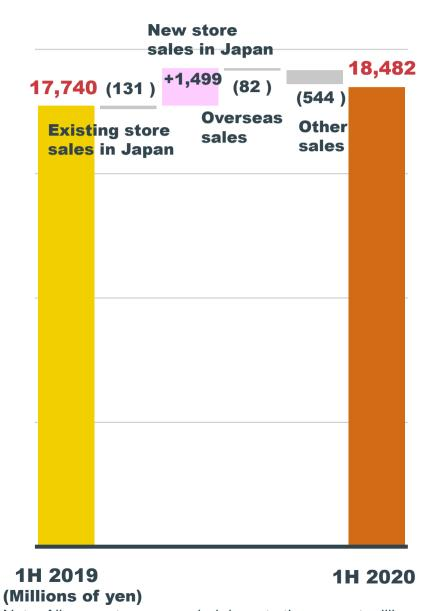
(Millions of yen)



1H FY8/2020 Results by Segment



Net Sales (Karaoke)



Net sales (1H)

Record-high Up 4.2% YoY



Opened 22 locations in Japan (closed 13)

Longer than usual 2020 New Year holiday

Coming of age ceremony for the **ZERO Kara generation**

Presented as one segment of a popular variety show



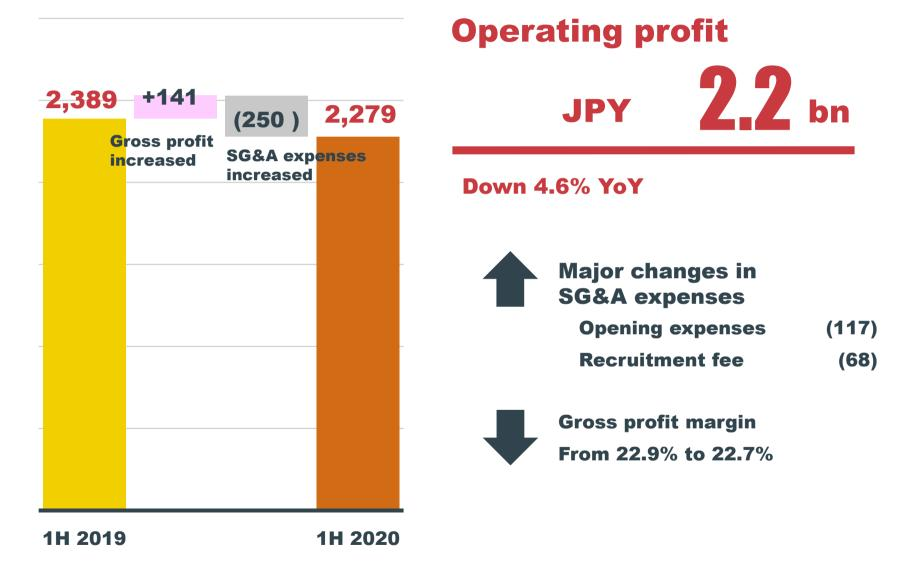
Temporary closures due to a large typhoon

Popularity of the Rugby World Cup 2019

Consumption tax rate hike

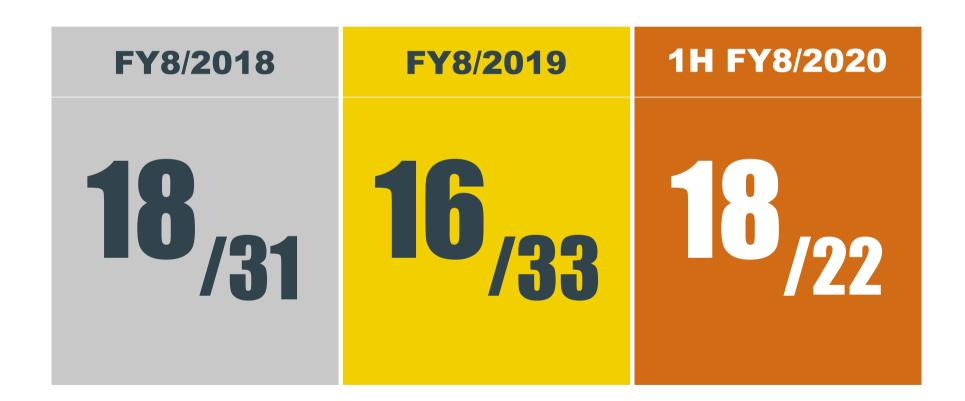


Operating Profit (Karaoke)



(Millions of yen)

New locations in prime shopping areas near railway stations / Total new locations





Overseas Performance (by Region)

(Millions of yen)

Note: All amounts are rounded down to the nearest million yen; all percentages are rounded to one decimal place.

	FY8/2	FY8/2020	
	1st 6M	Full Year	1st 6M
Net sales	968	1,656	886
Singapore	799	1,477	706
Korea	169	179	180
Operating profit	(36)	(131)	24
Singapore	(7)	(106)	41
Korea	(28)	(25)	(17)
Number of facilities	24	21	22
Singapore	10	9	9
Korea	10	8	6
Malaysia	2	3	6
Thailand	1	1	1
Indonesia	-	-	-

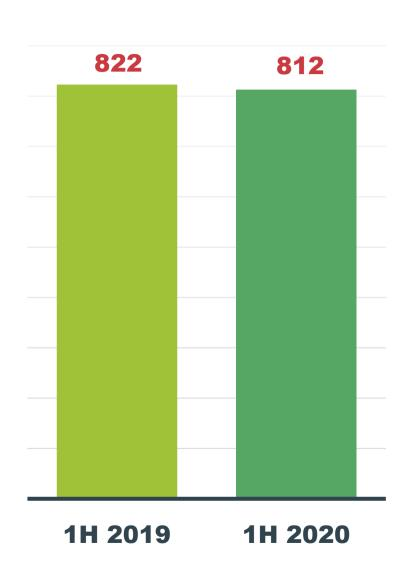


Note: Subsidiaries in Malaysia, Thailand and Indonesia are not consolidated.

Bath House



Net Sales (Bath House)



Net sales (1H)

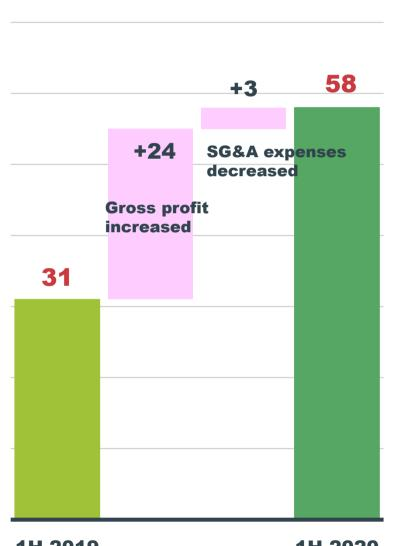
JPY 0.81 bn

Down 1.2% YoY

(Millions of yen)



Operating Profit (Bath House)



Operating profit (1H)

JPY **0.05** bn

Up 89.8% YoY



Gross profit margin

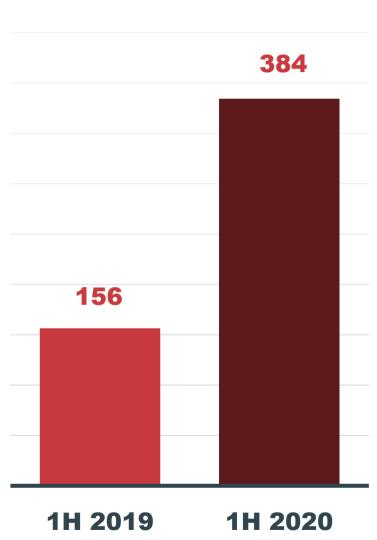
From 8.1% to 11.2%

1H 2019 (Millions of yen) 1H 2020

Real Estate Management



Net Sales (Real Estate Mgt)



Net sales (1H)

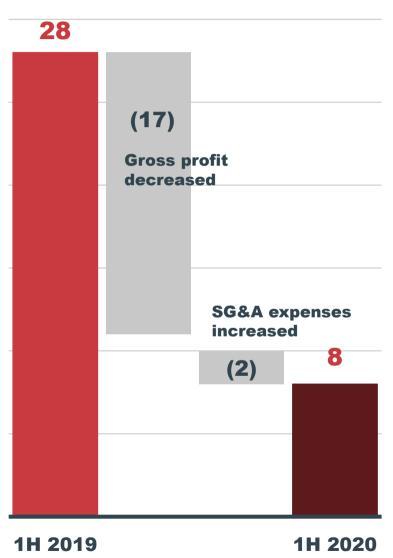
JPY **0.38** bn

Up 146.1% YoY

An increase in properties owned



Operating Profit (Real Estate Mgt)



Operating profit (1H)

Down 71.0% YoY



Gross profit margin

From 21.1% to 4.0%

Major changes in cost of sales

Depreciation +69


Rents +58

(Millions of yen)

Curves Fitness



Net Sales (Curves Fitness)



Net sales (1H)

Record-high

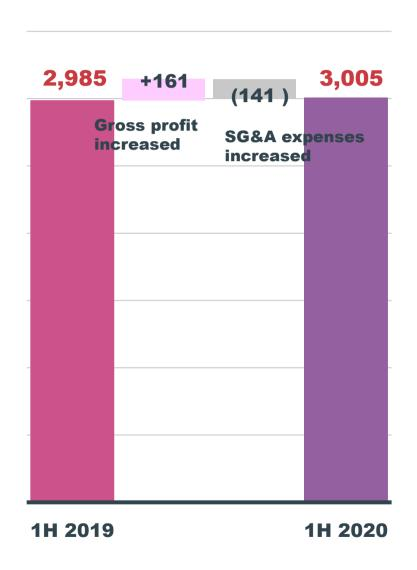
Up 3.2% YoY

Opening new locations	(152)
Operating expenses	+55
Merchandise sales	+103
Store	+62
Other	+34

(Millions of yen)



Operating Profit (Curves Fitness)



Operating profit (1H)

JPY

3.0 bn

Record-high

Up 0.7% YoY



Gross profit margin

From 42.1% to 42.0%

(Millions of yen)

Strategic Objectives

A Impact of the Novel Coronavirus (COVID-19) Pandemic

Actions by the Koshidaka Group "Store Operations"

Our measures to prevent the COVID-19 infection

- 1. All employees wear face masks.
- 2. Temperatures of all employees are checked when arriving for work and everyone is required to wash hands and gargle regularly.
- 3. Alcohol-based hand sanitizers are placed in reception areas.
- Alcohol-based solutions are used for disinfecting common areas and karaoke rooms (microphones, remote control units, door knobs, interphones, tables, chairs, menus and other items).
- 5. A large group of customers may be asked to divide into smaller groups using separate rooms.
- We may decline to provide services to individuals who have an obvious problem involving their health.

Due to the COVID-19 pandemic, we will not provide services to elementary and junior high school students who are not accompanied by an adult.

Although these measures create inconveniences, we ask customers for their understanding and cooperation.

Manekineko hygiene management

Thorough cleaning periodically every day





Smoking room





Rooms are disinfected after each use







Actions by the Koshidaka Group

Full cooperation with measures to slow the spread of infections

Rigorous hygiene programs, mainly in the karaoke business, temporary closures and other actions

Measures to ensure the safety of all employees

Shifts of job starting and ending times to avoid busiest periods for public transportation

Establishment of business continuity framework based on outlook for a prolonged crisis

Stepped up cost-cutting activities (using a zero-base review of all expenses)

- Temporary 2 days closures of 182 locations including 179 karaoke facilities and 3 other facilities

 From 6:00 on March 28 to 9:00 on March 30 Tokyo, Kanagawa, Chiba, Saitama
- Temporary 10 days closures of 201 locations including 200 karaoke facilities and 1 other facilities

 From 6:00 on April 3 to 9:00 on April 13
 Tokyo, Kanagawa, Chiba, Saitama, Osaka, Kyoto, Hyogo, Nara, Aichi
- Temporary 1 month closures of 213 locations including 212 karaoke facilities and 1 other facilities

 From 0:00 on April 8 to 9:00 on May 7
 Tokyo, Kanagawa, Chiba, Saitama, Osaka, Hyogo, Fukuoka

Overseas locations: Temporary closures of 23 locations in 5 countries

Other measures in compliance with restrictions and guidelines of individual countries

South Korea: 6, Singapore: 9 (operated by a consolidated subsidiary), Malaysia: 6, Thailand: 1, Indonesia: 1 (non-consolidated)

- **5** Existing store sales in March decreased 30%
- A reexamination of the plan for new openings is under way, including the suspension





Scrap-and-build Programs

Target: 30 new locations

	FY8/201	FY8/2020							
	9	Sep-Nov	Dec	Jan	Feb	Mar	Total		
Manekineko stores op	ened +33	+12	+4	+2	+4	+3	+25		
Manekineko stores clo	sed (28)	(4)		(1)	(6)	(1)	(12)		
Number of Manekineko	stores517	525	529	530	528	530	530		
One Kara stores close	d	(1)		(1)			(2)		
Number of One Kara sto	res 8	7	7	6	6	6	6		
Total number of karaok locations in Japan	e 525	532	536	536	534	536	536		

Continuing to Close Small Facilities

Operating larger karaoke facilities in regions other than the Tokyo area too

1H FY8/2020

Average number of karaoke rooms of closed locations

14.3

1H FY8/2020

Average number of karaoke rooms of new locations

29.9 rooms

Oct-2019

Suzuka

40

rooms

Dec-2019

Shizuoka

40

rooms

Note: Excludes actions due to decisions by owners



Viewing of Live Entertainment

Provision of entertainment other than karaoke









Exclusive distribution of Karaoke Manekineko content

Price of event ticket + Room fee

Use of Miruhaco (JOYSOUND) for the provision of content by karaoke machines



Nominity and Weekend Mafu

New fee structure aimed at increasing the number of customers

From January 14, 2020



Free unlimited beverages for women* in mixed-gender groups

Note: Free beverages for a number of women up to the number of adult men in the group

From January 17, 2020





Mafu free time is offered to students* on Fridays and Saturdays

Note: University, junior college and business school students



A new approach that combines a new business format with a restaurant



Franchising contract with Watami

Karaage-no Tensai features perfectly made karaage (Japanese fried chicken) and Terry Ito's special rolled eggs

Locations combining Karaoke Manekineko with Karaage-no-Tensai









The First Karaoke Location in Indonesia

The start of operations in the fifth country outside Japan

Opened on Friday, March 13, 2020



7th floor of Baywalk Mall, a complex facility in Jakarta

Karaoke Manekineko 28rooms



We are dedicated to constantly creating and expanding new business models in existing industries.

Appendix

Entertainment as infrastructure

Karaoke Business

534

locations in Japan



22

Oversea locations





- ✓ Second largest number of locations in our industry
- ✓ Quality services at low prices set us apart from competitors
- ✓ An international organization with operations in South Korea, Singapore, Malaysia, Thailand and Indonesia

Bath House Business



- ✓ Natural hot springs at all locations
- ✓ Place to come and soak in a bath, enjoy a meal and relax

Real Estate Mgt Business



「水と緑と詩のまち」前橋の 学びや遊び、あるいはビジネスの 接点となり 出会える場となる 思いを込めて



- ✓ Ownership and operation of AQERU Maebashi, the Maebashi Station North Exit Building
- √ Subleasing business of commercial buildings



1. Medium-term Management Plan - The Entertainment Infrastructure Plan

Entertainment as infrastructure

Make entertainment a vital part of everyone's life

An outstanding entertainment experience for people worldwide

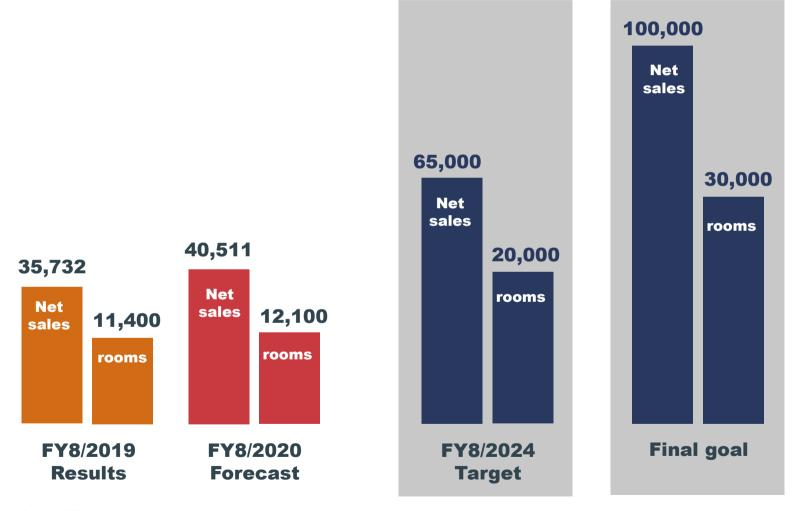
Operate karaoke facilities throughout Japan

Open karaoke facilities faster near railway stations and in prime shopping areas

Recruit and train many people

Create new services associated with development

2. Medium-term Management Plan – Milestones



Net sales (millions of yen)
Number of rooms

- * All amounts are rounded down to the nearest million yen
- * See page 75 of the Appendix for information about market size.

Organization



KOSHIDAKA HOLDINGS Co., LTD.

Capital: 2,070,257,500 yen Head office: Minato-ku, Tokyo "Spin-off"

Curves HOLDINGS

Curves Japan

Minato-ku, Tokyo

Minato-ku, Tokyo

International, Inc.

Management B.V.

HIGH STANDARD

Co., Ltd.

CO., LTD

Curves

KOSHIDAKA Business Support Co., Ltd. Minato-ku, Tokyo

KOSHIDAKA Co., Ltd Minato-ku, Tokyo **KOSHIDAKA** INTERNATIONAL PTE.LTD.

Singapore

KOSHIDAKA KOREA Co., Ltd. Jung-gu, Seoul

Co., Ltd. Minato-ku, Tokyo

KOSHIDAKA Products Co., Ltd. Minato-ku, Tokyo





Koshidaka Singapore Pte. LTD. Singapore

きまねきねる

まねきの



KOSHIDAKA **MALAYSIA** SDN. BHD.

Malaysia

Koshidaka Thailand Co., Ltd. Thailand

PT Koshidaka International Indonesia

Indonesia





Texas, USA **CFW International**

Nederland





Bath House

Karaoke

Curves Fitness

Real Estate Mgt

48

Corporate Overview

Company name	KOSHIDAKA HOLDINGS Co., LTD
Business	Oversight of operating companies, business development and other activities
Established	March 1967
Tokyo Head Office	World Trade Center Building 23F, 2-4-1 Hamamatsucho, Minato-ku, Tokyo, Japan
Maebashi Head Office	1-5-1 Odomomachi, Maebashi-shi, Gunma, Japan
Capital	JPY 2,070,257,500
Employees	4,656 (all group companies, as of the end Feb. 2020)
Consolidated subsidiaries	KOSHIDAKA Co., Ltd. / KOSHIDAKA PRODUCTS Co., Ltd. KOSHIDAKA Business Support Co., Ltd. / KOSHIDAKA INTERNATIONAL PTE. LTD. KOSHIDAKA SINGAPORE PTE. LTD. / KOSHIDAKA KOREA Co., Ltd. CURVES HOLDINGS Co., Ltd. / Curves Japan Co., Ltd. / HIGH STANDARD CO., LTD. Curves International, Inc.
Corporate Philosophy	Our mission is to contribute to the creation of fulfilling and rewarding leisure activities and a peaceful world filled with hope by remaining a consistent source

Results by Segment (Details)

*The FY8/2020 forecast does not reflect the planned divestiture of Curves.

(Millions of yen)

Note: All amounts are rounded down to the nearest million yen; all percentages are rounded to one decimal place.

	FY8/2017		FY8/2	2018	FY8/	2019	FY8/2020E	
	1H	FY	1H	FY	1H	FY	1H	FY
Net sales	26,860	55,283	30,394	61,771	32,582	65,840	33,981	72,029
Karaoke	14,685	29,614	15,706	31,936	17,740	35,732	18,842	40,511
Curves fitness	11,192	23,720	13,711	27,933	13,863	28,036	14,302	29,236
Bath house	827	1,637	819	1,587	822	1,640	812	1,664
Real estate mgt	154	312	157	313	156	431	384	618
Cost of sales	19,621	40,998	22,421	45,064	22,579	46,077	23,668	
Karaoke	11,634	23,630	12,498	25,447	13,678	27,737	14,279	
Curves fitness	7,175	15,740	9,087	17,985	8,021	16,531	8,298	
Bath house	720	1,452	745	1,460	756	1,465	721	
Gross profit	7,238	14,284	7,973	16,706	10,003	19,762	10,313	
Karaoke	3,050	5,983	3,207	6,489	4,061	7,994	4,202	
Curves fitness	4,016	7,979	4,623	9,947	5,842	11,505	6,003	
Bath house	107	184	74	127	66	174	91	
SG&A expenses	4,088	8,138	4,286	8,848	5,018	10,254	5,432	
Karaoke	1,969	3,933	1,635	3,336	1,672	3,475	1,923	
Curves fitness	1,646	3,306	2,191	4,602	2,856	5,826	2,997	
Bath house	29	61	28	55	35	65	32	
Operating profit	3,149	6,146	3,687	7,858	4,984	9,507	4,880	11,054
Karaoke	1,081	2,050	1,571	3,153	2,389	4,518	2,279	5,557
Curves fitness	2,370	4,672	2,431	5,345	2,985	5,679	3,005	5,790
Bath house	77	122	45	71	31	108	58	176
Real estate mgt	58	126	63	133	28	59	8	19



Karaoke Business – Growth in the Number of Locations

	A 40	A 4.4	A 40	A 42	A 4.4	A 4.E	Av. 40	A 47	A.v. 40	A 40
	Aug-10	Aug-11	Aug-12	Aug-13	Aug-14	Aug-15	Aug-16	Aug-17	Aug-18	Aug-19
Total number of karaoke locat	309	315	323	338	366	412	457	499	520	525
Manekineko	305	313	317	332	353	381	425	486	510	515
One Kara			6	6	13	10	10	11	8	8
Other	4	2				21	22	2	2	2
Number of locations opened	17	15	13	22	37	53	47	44	31	33
Manekineko	15	14	7	21	30	32	46	43	31	33
One Kara			6	1	7			1		
Other	2	1				21	1			
Number of locations closed	2	9	5	7	9	7	2	2	10	28
Manekineko	2	6	3	6	9	4	2	2	7	28
One Kara				1		3			3	
Other		3	2							
Number of overseas locations		1	2	3	14	19	24	24	23	21
Singapore					11	10	11	10	10	9
Korea		1	2	3	3	9	13	14	12	8
Malaysia									1	3
Thailand										1

Inquiries

► IR Contact



KOSHIDAKA HOLDINGS Co., LTD.

TEL :+81-3-6403-5710

e-Mail : i-koshidaka@koshidaka.co.jp

URL : https://www.koshidakaholdings.co.jp

Stock code: 2157



CURVES HOLDINGS Co., LTD.

TEL :+81-3-6453-8752

e-Mail : curves-ir@curves.co.jp

URL: https://www.curvesholdings.co.jp

Stock code: 7085

The purpose of this presentation is to provide information about the Koshidaka Group based on results of operations for the fiscal year ended February 29, 2020. This is not a solicitation to purchase securities issued by Koshidaka Holdings. This presentation is based on information as of April 10, 2020. Opinions, forecasts and other information that is not a fact represent the judgments of management at the time this presentation was prepared. Koshidaka Holdings provides no guarantee or other assurance that the information in this presentation is accurate or complete and may revise information without prior notice.

Information about other companies and industries in this presentation use public information and other sources. Koshidaka Holdings does not guarantee the accuracy of this information.